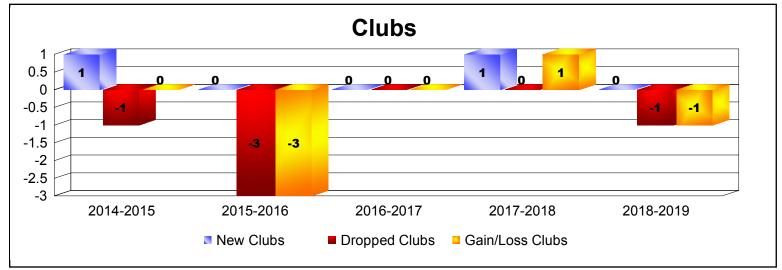
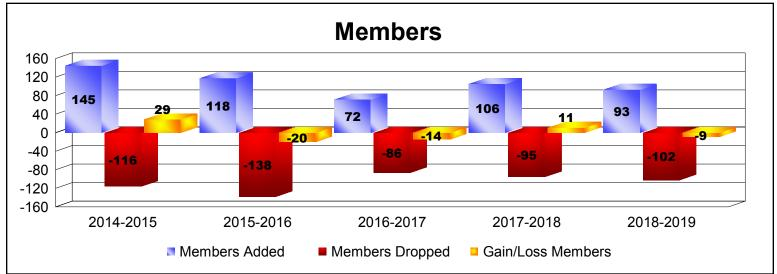
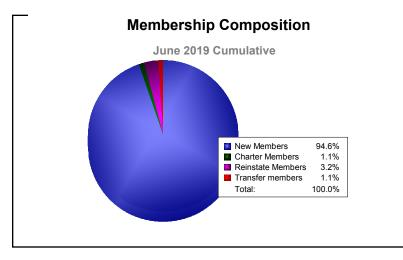
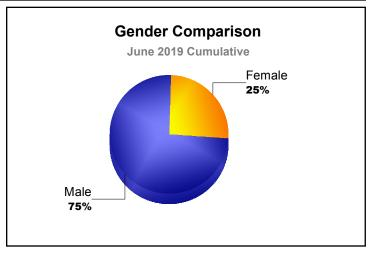
District 8 N As of June 2019 Cumulative

Year	New Clubs	Dropped Clubs	Gain/ Loss Clubs	New Members	Charter Members	Reinstate Members	Transfer Members	Total Member Added	Total Members Dropped	Gain/ Loss Members
2014-2015	1	-1	0	97	42	6	0	145	-116	29
2015-2016	0	-3	-3	103	10	3	2	118	-138	-20
2016-2017	0	0	0	63	1	3	5	72	-86	-14
2017-2018	1	0	1	79	25	1	1	106	-95	11
2018-2019	0	-1	-1	88	1	3	1	93	-102	-9
Average	0	-1	-1	86	16	3	2	107	-107	-1









MBR0065 Page 1 of 1 10/3/2019 3:11:11PM